

June 1, 2011

Ms. Iris Cai Meitek, Inc. 9550 Flair Dr, Suite #520 El Monte, CA 91731

Dear Ms. Cai:

Enclosed please find the Meitek, Inc. file copy of the FCC Declaration of Conformity (DoC) report for the Model MVT380, manufactured by Shenzhen Meiligao Electronics Co. Ltd.

Please keep a copy of this test report in your files as proof that the product has been tested. Please carefully review Section 2 of the test report, as this contains important information regarding DoC authorizations that you are expected to be responsible for. Also, to ensure your records contain all the proper documentation, please be sure to add a copy of your User's Manual and Schematic and/or Block Diagrams to this report.

If you have any questions, please don't hesitate to call. Thank you for your business.

Sincerely,

Alan Ghasiani

Consulting Engineer, President



# FCC Declaration of Conformity (DoC) Report for the Meitek, Inc.

9550 Flair Dr, Suite #520 El Monte, CA 91731

**GPS Tracker Model: MVT380** 

## Manufactured by: Shenzhen Meiligao Electronics Co., Ltd.

6/F, West Tower, Cafu plaza (Sheraton), No. 5 Guihua Rd.,Futian Bonded Zone, Shenzhen China 518033

Test Date(s): May 23, 2011 Issue Date: June 1, 2011 UST Project No: 11-0096

3505 Francis Circle Alpharetta, GA 30004 PH: 770-740-0717 Fax: 770-740-1508 www.ustech-lab.com



Testing Tomorrow's Technology

I certify that I am authorized to sign for the test facility and that all of the statements in this report and in the Exhibits attached hereto are true and correct to the best of my knowledge and belief:

US Tech (Agent Responsible For Test):

By: Man Masical

Name: Alan Ghasiani

Title: Consulting Engineer, President

Date: <u>June 1, 2011</u>

This report shall not be reproduced except in full. This report may be copied in part only with the prior written approval of US Tech. The results contained in this report are subject to the adequacy and representative character of the sample provided.

Part 15 Declaration of Conformity (DoC) 11-0096 June 1, 2011

Meitek, Inc. Shenzhen Meiligao Electronics Co., Ltd.

MVT380

## **TABLE OF CONTENTS**

1	GENER	AL INFORMATION	5
	1.1	Product Description	5
	1.2	Related Submittal(s)/Grant(s)	5
	1.3	Tested System details	6
		Table 1 EUT and Peripherals	6
		Table 2 Detail of I/O Cables Attached to EUT	7
	1.4	Test Methodology	8
	1.5	Test Facility	8
	1.6	Test Equipment	9
		Table 3 Test Equipment	9
		Figure 1 NVLAP Certificate	10
2	PRODU	CT LABELING	11
	2.1	Responsibilities	11
	2.2	Retention of Records	12
	2.3	Compliance Information	12
	2.4	Manual	13
	2.5	Information to User	13
	2.6	Special Accessories	13
	2.7	General Labeling	14
3	SYSTEM	I TEST CONFIGURATION	15
	3.1	Characterization Of Sample Received	15
	3.2	Justification	15
	3.3	EUT Exercise Software	15
	3.4	Special Accessories	15
	3.5	Equipment Modifications	15
	3.6	Test Results	16
	3.7	Measurement Uncertainty	16
	3.8	Configuration Of Tested System	17
		Figure 2 Test Configuration	17

US Tech Test Report
Report Number:
Issue Date:
Customer:
Manufacturer:
Model:
Part 15 Declaration of Conformity (DoC)
11-0096
Special Special

4 TEST CO	NFIGURATION PHOTOS	18
4.1	Radiated Emissions Configuration Photos	18
	Figure 3 Radiated Emissions (Front View)	19
	Figure 4 Radiated Emissions (Rear View), 30-200 MHz	20
	Figure 5 Radiated Emissions (Rear View), 200-1000 MHz	21
	Figure 6 Radiated Emissions (Rear View) 1-12.5 GHz	
5 POWERL	INE CONDUCTED EMISSION DATA	22
5.1 T	est Description	22
Т	able 4 Conducted Emissions 150 KHz to 30 MHz	23
6 RADIATE	D EMISSION DATA	24
6.1	Test Description	24
	Table 5 Measurements 30 MHz to 1 GHz	25
	Table 6 Measurements >1GHz	26
6.2	Field Strength Calculation	27
7 PHOTOS	OF TESTED EUT	28
7.1	EUT Photo (Top View)	28
7.2	EUT Photo (Bottom View)	29
7.3	EUT Photo (Front View)	30
7.4	EUT Photo (Rear View)	31
	EUT Photo (PCB, Top View)	32
7.6	EUT Photo (PCB, Bottom View)	33

## **Appendices**

- 1. Block Diagram and/or Schematics
- 2. Users Manual

Part 15 Declaration of Conformity (DoC)
11-0096
June 1, 2011
Meitek, Inc.
Shenzhen Meiligao Electronics Co. Ltd.
MVT380

#### 1 GENERAL INFORMATION

#### 1.1 Product Description

The Equipment Under Test (EUT) is the Meitek Inc. Model MVT380, manufactured by Shenzhen Meiligao Electronics Co. Ltd.. The EUT is a GPS Tracking Device.

#### 1.2 Related Submittal(s)/Grant(s)

The EUT is subject to the following authorizations:

a) Certification or DoC, as a receiver.

The EUT contains an FCC Certified Transmitter Module bearing FCC ID: XMR-16182009002.

The information contained in this report is presented for the DoC authorization for the EUT.

Model:

Part 15 Declaration of Conformity (DoC) 11-0096

June 1, 2011

Meitek, Inc. Shenzhen Meiligao Electronics Co. Ltd.

MVT380

## 1.3 Tested System Details

**Table 1 EUT and Peripherals** 

PERIPHERAL MANUFACTURER	MODEL NUMBER	SERIAL NUMBER	FCC ID:	CABLES P/D
Shenzhen Meiligao Electronics CO., LTD. (EUT)	MVT380		Contains FCC ID: XMR- 16182009002	8' U power cable 4' U USB cable
GPS Antenna	N/A		N/A	10' U antenna cable
GSM Device	N/A		N/A	10' U antenna cable
DC power Supply TekPower	HY1803D		N/A	6' U power cord

S = Shielded U= Unshielded

Model:

Part 15 Declaration of Conformity (DoC)
11-0096
June 1, 2011
Meitek, Inc.
Shenzhen Meiligao Electronics Co. Ltd.

MVT380

### 1.3 Tested System Details (cont'd)

Table 2 Detail of I/O Cables Attached to EUT

DESCRIPTION OF CABLE		CABLE LENGTH			
	Ма	nufacturer and Part	Number		
EUT	Shenzl	nen Meiligao Electron	ics Co., Ltd		
Power Cable	Shield Type	Shield Termination	Type of Backshell	8' U	
	CND	CND	CND		
	Ma	nufacturer and Part	Number		
	Shenz	hen Meiligao Electror	nics Co. Ltd.	40111	
GPS Antenna Cable	Shield Type	Shield Termination	Type of Backshell	10' U	
	CND	CND	CND		
	Ma	nufacturer and Part	Number		
	Shenz	hen Meiligao Electror			
GSM Antenna Cable	Shield Type	Shield Termination	Type of Backshell	10' U	
	CND	CND	CND		
	Ma	nufacturer and Part	Number		
	Shenz	hen Meiligao Electron	Electronics Co., Ltd.		
USB Cable	Shield Type	Shield Termination	Type of Backshell	4' U	
	CND	CND	CND		
	CND	CND	CND		

Shield Type
N/A = None
F = Foil
B = Braided
2B = DoubleBraided
CND = Could Not Determine

Shield Termination
N/A = None
360 = 360°
P = Pigtail/Drain Wire
CND = Could Not Determine

Type of Backshell
N/A = Not Applicable
PS = Plastic Shielded
PU = Plastic Unshielded
MS = Metal Shielded
MU = Metal Unshielded

Model:

Part 15 Declaration of Conformity (DoC)
11-0096
June 1, 2011
Meitek, Inc.
Shenzhen Meiligao Electronics Co. Ltd.
MVT380

#### 1.4 Test Methodology

The EUT was configured as shown in the following block diagram and photographs. The Test Sample was tested per ANSI C63.4, *Methods of Measurement of Low-Voltage Electrical and Electronic Equipment in the Range of 9 kHz to 40 GHz (2003)* paragraph 7 for conducted emissions and paragraph 8 for radiated emissions. Conducted and radiated emissions data were taken with the test receiver or spectrum analyzer's resolution bandwidth adjusted to 9 kHz and 120 kHz, respectively. All measurements are peak unless stated otherwise. The video filter on the spectrum analyzer was OFF throughout the evaluation process. Interconnecting cables were manipulated as necessary to maximize emissions. The EUT and Peripherals Table describe other instruments and accessories used to evaluate this product.

#### 1.5 Test Facility

For equipment authorized under a Declaration of Conformity (DoC) the party performing the measurements shall be accredited for performing such measurements by an authorized accreditation body. US Tech is approved by an authorized accreditation body and has been issued a Certificate of Accreditation. A copy of this certificate is shown on the following page.

The open area test site and conducted measurement facility used to collect the radiated data is located at US Technologies measurement facility at 3505 Francis Circle, Alpharetta, GA. This site has been fully described and registered with the FCC under designation Number US5117. Additionally this site has also been fully described and submitted to Industry Canada (IC), and has been approved under file number 2982A-1.

Part 15 Declaration of Conformity (DoC)
11-0096
June 1, 2011
Meitek, Inc.
Shenzhen Meiligao Electronics Co. Ltd.

Model: MVT380

## 1.6 Test Equipment

## **Table 3 Test Equipment**

INSTRUMENT	MODEL NUMBER	MANUFACTURER	SERIAL NUMBER	DATE OF LAST CALIBRATION
SPECTRUM ANALYZER	8566B	HEWLETT- PACKARD	2410A00109	10/29/10
PREAMPLIFIER	8447D	HEWLETT- PACKARD	2944A07436	09/07/10
SPECTRUM ANALYZER	8593E	HEWLETT- PACKARD	3205A00124	10/18/10
PREAMPLIFIER	8449B	HEWLETT- PACKARD	3008A00480	10/21/10
BICONICAL ANTENNA	3110B	EMCO	9306-1708	4/29/11
LOG PERIODIC ANTENNA	3146	EMCO	3236	1/22/10 (2 years)
HORN ANTENNA	SAS-571	A. H. Systems	605	2/9/2010 (2 years)
CALCULATION PROGRAM	N/A	N/A		N/A

Note: The calibration interval of the above test instruments is 12 months unless stated otherwise and all calibrations are traceable to NIST/USA.

Part 15 Declaration of Conformity (DoC)
11-0096
June 1, 2011
Meitek, Inc.
Shenzhen Meiligao Electronics Co. Ltd.
MVT380




Figure 1 NVLAP Certificate

Part 15 Declaration of Conformity (DoC)
11-0096
June 1, 2011
Meitek, Inc.
Shenzhen Meiligao Electronics Co. Ltd.

MVT380

#### 2. Product labeling

Model:

## FCC DECLARATION OF CONFORMITY (DoC) LABELING INFORMATION

The following information is applicable to products or systems which have been tested for compliance and the responsible party is showing approval by a Declaration of Conformance (DoC). This labeling information is not appropriate for equipment that is assembled from modular component parts that have been independently approved.

#### **2.1 RESPONSIBILITIES** (47CFR 2.1073)

- (a) The responsible party, as defined in §2.909, must warrant that each unit of equipment marketed under a Declaration of Conformity is identical to the unit tested and found acceptable with the standards and that the records maintained by the responsible party continue to reflect the equipment being produced under the Declaration of Conformity within the variation that can be expected due to quantity production and testing on a statistical basis.
- (b) The responsible party, if different from the manufacturer, may upon receiving a written statement from the manufacturer that the equipment complies with the appropriate technical standards rely on the manufacturer or independent testing agency to determine compliance. However, the test records required by §2.1075 shall be in the English language and shall be made available to the Commission upon a reasonable request in accordance with the provisions of §2.1076.
- (c) In the case of transfer of control of the equipment, as in the case of sale or merger of the responsible party, the new responsible party shall bear the responsibility of continued compliance of the equipment.
- (d) Equipment shall be retested to demonstrate continued compliance with the applicable technical standards if any modifications or changes that could adversely affect the emanation characteristics of the equipment are made by the responsible party. The responsible party bears responsibility for the continued compliance of subsequently produced equipment.
- (e) If any modifications or changes are made by anyone other than the responsible party for the Declaration of Conformity, the party making the modifications or changes, if located within the U.S., becomes the new responsible party. The new responsible party must comply with all provisions for the Declaration of Conformity, including having test data on file demonstrating that the product continues to comply with all of the applicable technical standards.

Part 15 Declaration of Conformity (DoC)
11-0096
June 1, 2011
Meitek, Inc.
Shenzhen Meiligao Electronics Co. Ltd.

MVT380

## FCC DECLARATION OF CONFORMITY (DoC) LABELING INFORMATION (CONT.)

#### **2.2 RETENTION OF RECORDS** (47CFR 2.1075)

For each product subject to a Declaration of Conformity, the responsible party shall maintain the records listed below

- (1) A record of the original design drawings and specifications and all changes that have been made that may affect compliance with the requirements of §2.1073.
- (2) A record of the procedures used for production inspection and testing (if tests were performed) to insure the conformance required by §2.1073. (Statistical production line emission testing is not required.)
- (3) A test report which satisfies the requirements of 2.1075.

### **2.3 COMPLIANCE INFORMATION** (47CFR 2.1077)

If a product is tested and authorized under a Declaration of Conformity, a compliance information statement shall be supplied with the product at the time of marketing or importation, containing the following information:

- (1) Identification of the product, e.g., name and model number;
- (2) A statement, similar to that contained in §15.19(a)(3) of this chapter, that the product complies with part 15 of this chapters; and
- (3) The identification, by name, address and telephone number, of the responsible party, as defined in §2.909. The responsible party for a Declaration of Conformity must be located within the United States.

The compliance information statement shall be included in the user's manual or as a separate sheet.

Model:

Part 15 Declaration of Conformity (DoC)
11-0096
June 1, 2011
Meitek, Inc.
Shenzhen Meiligao Electronics Co. Ltd.

MVT380

## FCC DECLARATION OF CONFORMITY (DoC) LABELING INFORMATION (CONT.)

#### **2.4 MANUAL** (47CFR 15.105)

For a Class B digital device or peripheral, the user's instructions must include the following or similar statement, placed in a prominent location in the text of the manual:

Note: This equipment has been tested and found to comply with the limits for a Class B digital device, pursuant to part 15 of the FCC Rules. These limits are designed to provide reasonable protection against harmful interference in a residential installation. This equipment generates, uses and can radiate radio frequency energy and, if not installed and used in accordance with the instructions, may cause harmful interference to radio communications. However, there is no guarantee that interference will not occur in a particular installation. If this equipment does cause harmful interference to radio or television reception, which can be determined by turning the equipment off and on, the user is encouraged to try to correct the interference by one or more of the following measures:

- -Reorient or relocate the receiving antenna.
- -Increase the separation between the equipment and receiver.
- -Connect the equipment into an outlet on a circuit different from that to which the receiver is connected.
- -Consult the dealer or an experienced radio/TV technician for help.

#### **2.5 INFORMATION TO USER** (47CFR 15.21)

The user's manual or instruction manual for an intentional or unintentional radiator shall caution the user that changes or modifications not expressly approved by the party responsible for compliance could void the user's authority to operate the equipment.

#### 2.6 SPECIAL ACCESSORIES (47CFR 15.27(c.))

Accessory items that can be readily obtained from multiple retail outlets are not considered to be special accessories and are not required to be marketed with the equipment. The manual included with the equipment must specify what additional components or accessories are required to be used in order to ensure compliance with this part, and it is the responsibility of the user to provide and use those components and accessories

Model:


Part 15 Declaration of Conformity (DoC)
11-0096
June 1, 2011
Meitek, Inc.
Shenzhen Meiligao Electronics Co. Ltd.

MVT380

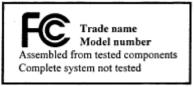
## FCC DECLARATION OF CONFORMITY (DoC) LABELING INFORMATION (CONT.)

#### 2.7 GENERAL LABELING REQUIREMENTS FOR DoC (47CFR 15.19(b))

- (1) The label shall be located in a conspicuous location on the device and shall contain the unique identification described in §2.1074 of this chapter and the following logo:
- (i) If the product is authorized based on testing of the product or system; or



(ii) If a personal computer is authorized based on assembly using separately authorized components, in accordance with  $\S15.101(c)(2)$  or (c)(3), and the resulting product is not separately tested:



- (2) Label text and information should be in a size of type large enough to be readily legible, consistent with the dimensions of the equipment and the label. However, the type size for the text is not required to be larger than eight point.
- (3) When the device is so small or for such use that it is not practicable to place the statement specified under paragraph (b)(1) of this section on it, such as for a CPU board or a plug-in circuit board peripheral device, the text associated with the logo may be placed in a prominent location in the instruction manual or pamphlet supplied to the user. However, the unique identification (trade name and model number) and the logo must be displayed on the device.
- (4) The label shall not be a stick-on, paper label. The label on these products shall be permanently affixed to the product and shall be readily visible to the purchaser at the time of purchase, as described in §2.925(d) of this chapter. "Permanently affixed" means that the label is etched, engraved, stamped, silkscreened, indelibly printed, or otherwise permanently marked on a permanently attached part of the equipment or on a nameplate of metal, plastic, or other material fastened to the equipment by welding, riveting, or a permanent adhesive. The label must be designed to last the expected lifetime of the equipment in the environment in which the equipment may be operated and must not be readily detachable.

Part 15 Declaration of Conformity (DoC)
11-0096
June 1, 2011
Meitek, Inc.
Shenzhen Meiligao Electronics Co. Ltd.
MVT380

#### 3 System Test Configuration

#### 3.1 Characterization of Sample Tested

The sample used for test was received on May 16, 2011 in good condition.

#### 3.2 Justification

The system was configured for testing in a typical fashion; the same as a customer would normally use it.

#### 3.3 EUT Exercise Software

The EUT was designed to exercise the various system components in a manner similar to typical use. The software, pre-contained on the EUT, automatically loaded itself once the EUT was plugged into the computer. A Graphic User Interface (GUI) was displayed and was ready to tune to AM/FM radio. This is the normal mode of operation.

#### 3.4 Special Accessories

All interface cables used for compliance testing are shown in Table 2.

#### 3.5 Equipment Modifications

No modification was made by US Tech to bring the EUT into compliance with FCC Part 15, Class B requirements.

Part 15 Declaration of Conformity (DoC) **US Tech Test Report** Report Number: 11-0096 Issue Date: June 1, 2011 Customer: Meitek, Inc. Manufacturer: Shenzhen Meiligao Electronics Co. Ltd. MVT380 Model:

#### 3.6 Test Results

The worst case radiated emission from 30 MHZ to 1000 MHZ was 7.2 dB below the Class B limit at 48.9410 MHz. All other radiated emissions were at least 7.4 dB below the Class B limit.

#### 3.7. Measurement Uncertainty

#### Radiated Emissions:

Measurement Distance of 3 m:

uncertainty interval.

The measurement uncertainty (with a 95% confidence level) for this test using a Biconnical Antenna is ±5.3 dB.

The measurement uncertainty (with a 95% confidence level) for this test using a Log

Periodic Antenna is ±5.1 dB.  The measurement uncertainty (with a 95% confidence level) for this test using a double ridge horn antenna is ±2.5 dB.
<ul> <li>The data listed in this test report may exceed the test limit because it does not have enough margin to meet the measurement uncertainty interval.</li> <li>The data listed in this test report has enough margin to meet the measurement uncertainty interval.</li> </ul>
Conducted Emissions: Measurement Uncertainty (within a 95% confidence level) for this test is ±2.8 dB.
- The data listed in this test report may exceed the test limit because it does not have enough margin (more than 2.8 dB) to meet the measurement uncertainty

The EUT is DC powered and does not connect to the AC mains; therefore this test was not applicable.

- The data listed in this test report has enough margin to meet the measurement

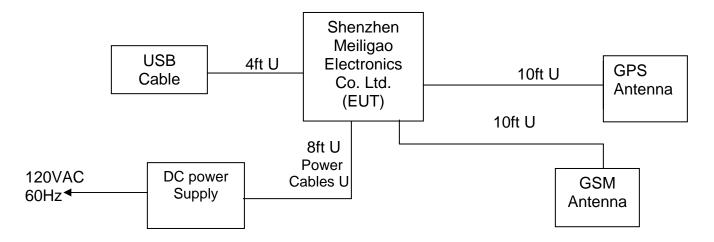
Model:

Part 15 Declaration of Conformity (DoC)
11-0096
June 1, 2011
Meitek, Inc.
Shenzhen Meiligao Electronics Co. Ltd.

MVT380

## 3.8 Configuration Of Tested System

The EUT was set up as follows:



S = Shielded; U = Unshielded

**Figure 2 Configuration of Tested System** 

Part 15 Declaration of Conformity (DoC)
11-0096
June 1, 2011
Meitek, Inc.
Shenzhen Meiligao Electronics Co. Ltd.
MVT380

## 4 Test Configuration Photos

## 4.1 Radiated Emissions Configuration Photos



Figure 3 Radiated Emissions (Front View)

Model:

Part 15 Declaration of Conformity (DoC)
11-0096
June 1, 2011
Meitek, Inc.
Shenzhen Meiligao Electronics Co. Ltd.
MVT380

## 4.1 Test Photo of Radiated Emissions (cont'd)




Figure 4 Radiated Emissions (Rear View)
Test Setup from 30-200 MHz

Part 15 Declaration of Conformity (DoC)
11-0096
June 1, 2011
Meitek, Inc.
Shenzhen Meiligao Electronics Co. Ltd.
MVT380

## 4.1 Test Photo of Radiated Emissions (cont'd)



Figure 5 Radiated Emissions (Rear View)
Test Setup from 200-1000 MHz

Part 15 Declaration of Conformity (DoC)
11-0096
June 1, 2011
Meitek, Inc.
Shenzhen Meiligao Electronics Co. Ltd.
MVT380

## 4.1 Test Photo of Radiated Emissions (cont'd)



Figure 6 Radiated Emissions (Rear View)
Test Setup from 1-12.5 GHz

Model:

Part 15 Declaration of Conformity (DoC)
11-0096
June 1, 2011
Meitek, Inc.
Shenzhen Meiligao Electronics Co. Ltd.

MVT380

### 5 Power Line Conducted Emissions Data

### **5.1 Test Description**

EUT is DC powered. This test is not required per FCC Part 15.107 Paragraph (d).

Model:

Part 15 Declaration of Conformity (DoC)

11-0096

June 1, 2011

Meitek, Inc. Shenzhen Meiligao Electronics Co. Ltd.

MVT380

## 5 Power Line Conducted Emissions Data (47 CFR 15.107)

#### Table 4 Conducted Emissions 150 KHz to 30 MHz

Conducted Emissions									
Test By:	Test: Part 15B	Verification		Client: Meitek,	Inc.				
S.S.	Project: 11-009	06	Class: B	EUT: MVT380					
Frequen	Test Data AF+CA- (dBuV) AMP		Peak Results	Average	Margin	Detector			
су			(dBuV)	Limits (dBuV)	(dB)	Used			
(MHz)		(dB)							

EUT is DC powered
This test is not required per FCC Part 15.107 Paragraph (d)

Test Date: May 23, 2011

Tested by

Signature: Name: Sina Sobhaniyan

Model:

Part 15 Declaration of Conformity (DoC)
11-0096
June 1, 2011
Meitek, Inc.
Shenzhen Meiligao Electronics Co. Ltd.

MVT380

#### 6 Radiated Emissions Data

#### **6.1 Test Description**

Radiated emissions were evaluated from 30 MHz to 12.5 GHz. Measurements were made with the analyzer's bandwidth set to 120 kHz for measurements made less than 1 GHz and 1 MHz for measurements made greater then or equal to 1 GHz. The following data lists the significant emission frequencies, measured levels, correction factor (includes cable and antenna corrections), the corrected reading, plus the limit.

Model:

Part 15 Declaration of Conformity (DoC)

11-0096 ine 1 2011

June 1, 2011

Meitek, Inc. Shenzhen Meiligao Electronics Co. Ltd.

MVT380

## 6 Radiated Emissions Data (47 CFR 15.109a)

Table 5 Measurements from 30 MHz to 1 GHz

Radiated Emissions								
Test By: S.S.	Test: Part 15B Verification	Client: Meitek, Inc.						
3.3.	Project: 11-0096	Class	Class: B EUT: MVT380					
Frequency	Test Data	AF+CA- AMP					Detector Used	
(MHz)	(dBuV)	(dB/m)	(dBuV/ m)	(dBuV/ m)	Distance/ Polarization	(dB)	Used	
M	easurements were	made over t	ne freque	ncy range	of 30 MHz -	- 1GHz		
48.9410	20.50	12.30	32.80	40.0	3m./VERT	7.2	PK	
110.7630	14.80	14.39	29.19	43.5	3m./VERT	14.3	PK	
224.9540	16.30	14.64	30.94	46.0	3m./HORZ	15.1	PK	
386.0730	14.50	19.44	33.94	46.0	3m./HORZ	12.1	PK	
221.5140	14.40	14.60	29.00	46.0	3m./VERT	17.0	PK	
525.2550	15.90	22.68	38.58	46.0	3m./VERT	7.4	PK	

Sample Calculations: at 48.9410 MHz (20.50 dBuV + 12.30 dB/m) = 32.80

dBuV/m

Test Date: May 23, 2011

Tested by

Signature: Na

Name: Sina Sobhaniyan

**US Tech Test Report** Report Number:

Issue Date:

Customer: Manufacturer:

Model:

Part 15 Declaration of Conformity (DoC)

11-0096

June 1, 2011

Meitek, Inc. Shenzhen Meiligao Electronics Co. Ltd.

MVT380

## 6 Radiated Emissions Data (47 CFR 15.109a)

#### **Table 6 Measurements above 1 GHz**

Radiated Emissions								
Test By: S.S.	, i venucanon i							
3.3.	Project: 11-0096	Class: B EUT: MVT380						
Frequency	Test Data	AF+CA- AMP	Results	Average Limits	Application Test	Margin	Detector Used	
(MHz)	(dBuV)	(dB/m)	(dBuV/ m)	(dBuV/ m)	Distance/ Polarization	(dB)	Useu	
Measurements were made over the frequency range of 1 GHz to 12 GHz								

No emission was found within 20 dB of the limit.

Test Date: May 23, 2011

**Tested By** 

Signature: \_\_\_\_\_\_\_ Name: Sina Sobhaniyan

Part 15 Declaration of Conformity (DoC)
11-0096
June 1, 2011
Meitek, Inc.
Shenzhen Meiligao Electronics Co. Ltd.
MVT380

#### **6.2 Field Strength Calculation**

The field strength is calculated by adding the Antenna Factor and Cable Factor, and subtracting the Amplifier Gain (if any) from the measured reading. The basic equation with a sample calculation is as follows:

FS = RA + CF - AG

where FS = Field Strength

RA = Receiver Amplitude

CF = Correction Factor

= Antenna Factor + Cable Loss

AG = Amplifier Gain


Assuming a receiver reading of -88.0 dBm and a correction factor of 11.8 dB the following calculation would apply:

FS (uV/m) = Antilog [(-88.0 + 11.8 + 107) / 20] = 34.7

Part 15 Declaration of Conformity (DoC)
11-0096
June 1, 2011
Meitek, Inc.
Shenzhen Meiligao Electronics Co. Ltd.
MVT380

### 7 Photos of the Tested EUT

## 7.1 EUT Photo (Top View)



Part 15 Declaration of Conformity (DoC)
11-0096
June 1, 2011
Meitek, Inc.
Shenzhen Meiligao Electronics Co. Ltd.
MVT380

## 7.2 EUT Photo (Bottom View)



Part 15 Declaration of Conformity (DoC)
11-0096
June 1, 2011
Meitek, Inc.
Shenzhen Meiligao Electronics Co. Ltd.
MVT380

## 7.3 EUT Photo (Front View)



Part 15 Declaration of Conformity (DoC)
11-0096
June 1, 2011
Meitek, Inc.
Shenzhen Meiligao Electronics Co. Ltd.
MVT380

## 7.4 EUT Photo (Rear View)



Part 15 Declaration of Conformity (DoC)
11-0096
June 1, 2011
Meitek, Inc.
Shenzhen Meiligao Electronics Co. Ltd.
MVT380

## 7.5 EUT Photo (PCB, Top View)



Part 15 Declaration of Conformity (DoC)
11-0096
June 1, 2011
Meitek, Inc.
Shenzhen Meiligao Electronics Co. Ltd.
MVT380

## 7.6 EUT Photo (PCV Bottom View)

